© 2020 Criosu Controls Ltd

No part of this document may be reproduced by any process without the prior written permission from Criosu Controls Ltd.

The information in this document is provided for reference only. While every effort has been made to make sure it is accurate and complete, Criosu Controls Ltd does not accept any liability arising out of the application or use of the information or products described herein. Moreover, Criosu Controls Ltd reserves the right to alter specifications or procedures without notice.

This document may contain or refer to information or products protected by copyright or patents and does not convey any license under the patent rights of Criosu Controls Ltd nor the rights of others.

All products referred herein are trademarks of their respective owners.

QUICK SETUP

(REV 20.1.6+)

COMERAGH CONTROLS

Table of Contents

Introduction	2
Access Quick Setup	2
Quick Setup Procedure	3

Introduction

Quick Setup is the facility to setup a basis system with a minimal configuration.

Access Quick Setup

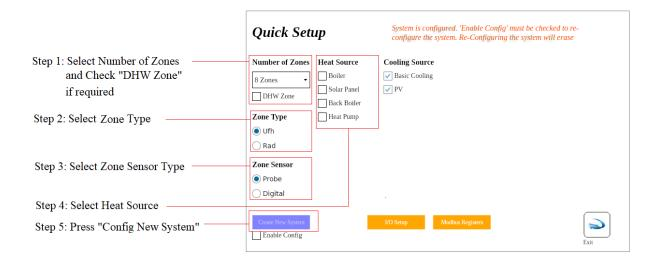
Step 1. Press "Setup" on the Home Screen



Step 2. Press "Quick Setup" on the Setup Screen



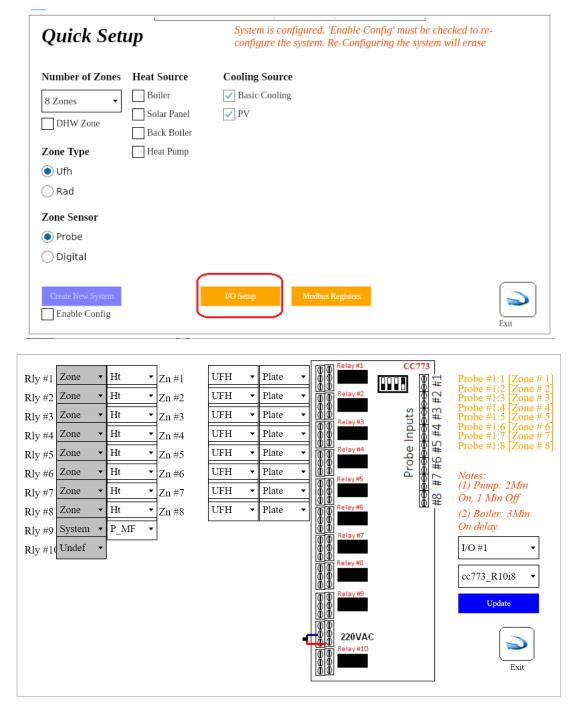
Quick Setup Procedure



Once "Quick Setup" is executed it may only be executed a second time by first checking the "Enable Config" checkbox.

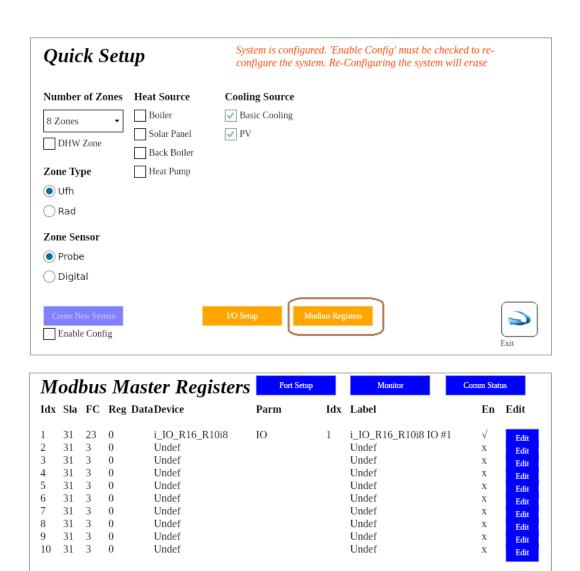
The "cooling Configuration is for display purposes.

Press "I/O Setup" to view and/or modify the I/O Setup



Note: any changes are erased if Quick Setup is executed a second time.

Press "Modbus Registers" to view and/or modify the Modbus Setup



Note: any changes are erased if Quick Setup is executed a second time.

Regs 81-90 Regs 91-100